Bull or bowl? A production study of prelateral back vowel mergers in Pacific Northwest English

Rob Squizzero University of Washington 3rd Annual Cascadia Workshop in Sociolinguistics April 14, 2018

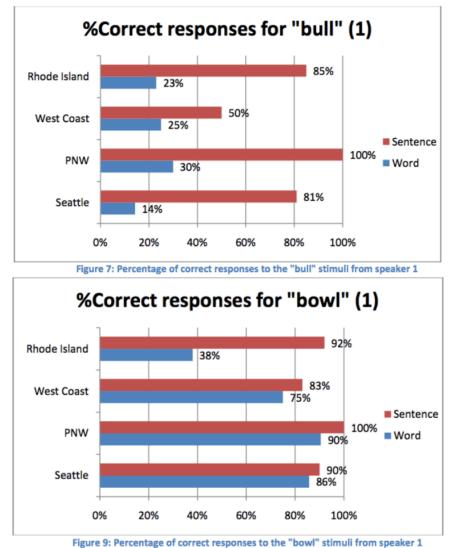


Background

- Wassink (2015, 2016) published detailed results of linguistic variants characteristic of the Pacific Northwest
 - Discussion of high back vowels fronting, but no discussion of back vowels preceding /l/
- McLarty, Kendall & Farrington (2016) treated /ul/ and /ol/ separately in their study of Oregon vowels
- Stanley (2017) reported merger between /ol/ and /ʊl/ at 25% through the vowel in F1 x F2 space in Cowlitz County, WA
 - Did not compare prelateral /ol/ and /ul/ to vowels in other environments
 - Did not include an analysis of low-level phonetic cues
- DiPaolo & Faber (1990) found that pairs of Utah tense/lax prelateral pairs, such as FOOL/FULL, were distinguished acoustically by differences in phonation

Background: Perceptual Study

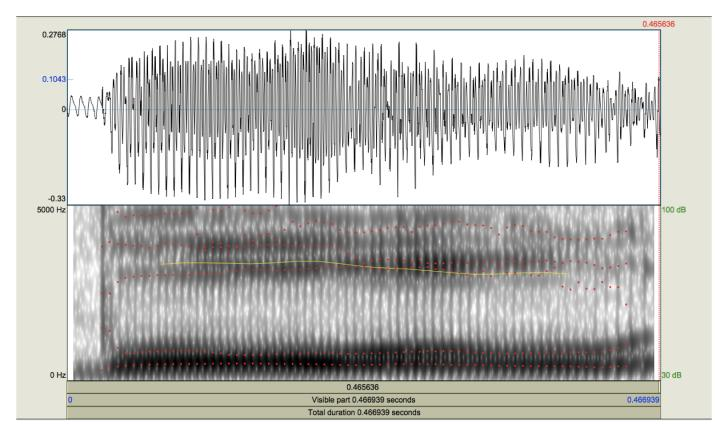
- Squizzero (2009) identified potential mergers of /ol/ and /ʊl/
- Cross Dialectal Comprehension (CDC) style perception study (Ash, 1988)
 - Subjects listen to a word in isolation, write down what they think they hear
 - Subjects then listen to the same word in the context of the sentence in which it originally appeared and again write what they think they hear



(Sauizzero, 2009)

Background: Vowel Deletion

- Stimuli vowels spoken by the speaker (born between 1900-1950) showed nearmerger in F1 and F2 at midpoints
- Stimuli vowels spoken by another speaker (born between 1951-1975) showed F1 and F2 merger at midpoint, but there was evidence of a difference in intensity contours
- Spectrograms show acoustic correlates of syllabic /l/ and not /l/-vocalization



Waveform and Spectrogram of the "bowl" stimulus you just heard

Goals of the present study

- Preliminary investigation intended to clarify time-varying vowel quality, intensity, and duration of /ol/ and /ʊl/
 - H10: Formant trajectories of /ol/ and /ʊl/ will not be significantly different (Stanley, 2017)
 - H1a: Formant trajectories of /ol/ and /ʊl/ will indicate differences in F1 and/or F2
 - H20: Intensity does not distinguish these vowel classes
 - H2a: BOWL class items show two intensity peaks, one in each half of the vocoid, while BULL class items show a single peak in the first half (Squizzero, 2009)
 - H30: Duration does not distinguish these classes; the underlying vowels have been deleted (Squizzero, 2009)
 - H3a: BOWL class items show a longer duration than BULL class items
 - H3b: BULL class items show a longer duration than BOWL class items
- Is this a change in progress? Is this sensitive to sociolinguistic style shifting?

Methods: Speakers

- 10 native Seattleites
- 5 males, 5 females
- 3 females born before 1950 (generation 1)
- All other speakers born between 1951-1975 (generation 2)
- 7 Caucasians, 2 African-Americans, 1 Japanese-American
 - Ethnicity not expected to play a role based on stimuli from the perception experiment


Methods

- Data source: Pacific Northwest English Study (Wassink, 2016)
- Word list: 4 prelaterals, 4 precoronals,
 - 3 repetitions (n=24)
 - Subjects read words in the frame

"Write _____ today"

Semantic differential test: 3 prelaterals,
2 repetitions

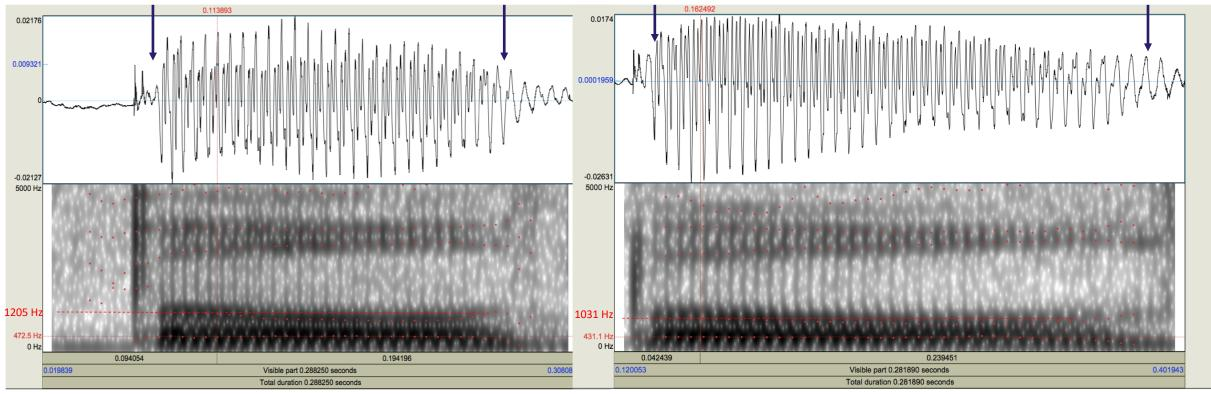
The Pacific Northwest English Study





- Comparing a vowel + lateral to a vowel before a consonant
 - Auditory impression: no clear difference in vowel quality between nominal "vowel portion" and "lateral portion" of the vocoids (n=190)
 - Proportional measurement will indicate possible change in formants or intensity
- Proportional Measurement (Koops, 2010, Risdal & Kohn, 2014)
 - Vowel/vocoid onsets and offsets hand-marked
 - First and second formants and intensity measured at 101 points along the vowel for /o/__d,t and /ʊ/__ d,t and the vocoid for /ol/ and /ʊl/
 - Praat measurement script adapted from Wassink & Koops (2013)

Analysis: spectrograms characteristic of /ʊl/ and /ol/



bull

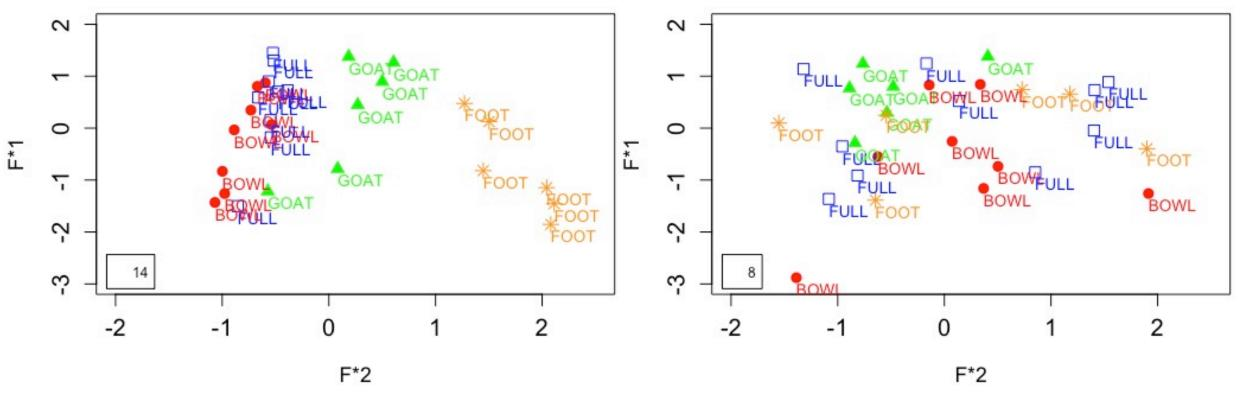
- No acoustic correlates of a "clear" final /l/ these appear dark, or velarized
 - Similar, but not identical formant values
 - F1 difference of 42 Hz, F2 difference of 170 Hz
 - Difference in duration: bull 182ms vs. bowl 244ms (bull 74.5% of bowl)

Analysis

- Normalized measures
 - F1 and F2 Lobanov normalized
 - Within-speaker durations z-score normalized
- Excluded African American speakers from interspeaker analyses due to noticeably different formant trajectory patterns
- Included Japanese American speaker
 - Japanese Americans leading in Washington sound changes (Wassink, 2016)

Results – vowel 25% points

Mean F1 x F2 Values Lobanov normalized Mean F1 x F2 Values Lobanov normalized



/ʊ/ and /o/-fronting, but not for /ʊl/ or /ol/

merger at 25%

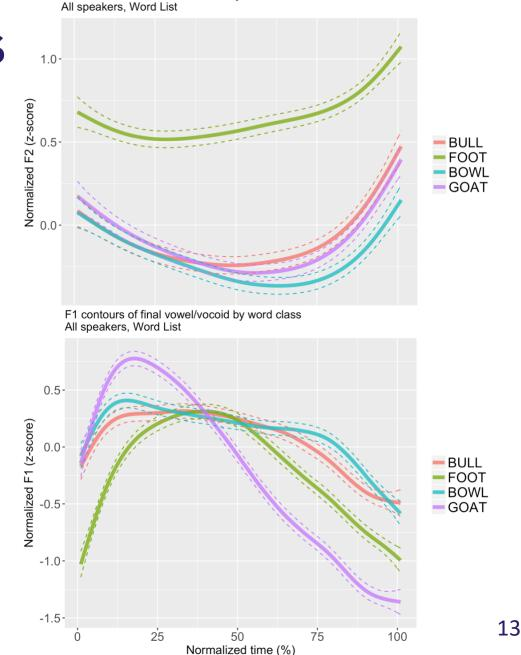
Linear Mixed Effects Model

- Using Ime4 for R (Bates et. al, 2015)
- normalizedF1 ~ HWC + task + stepNumberTime + HWC:stepNumberTime + stepNumberTime:task + (1|speakerNumber)
- normalizedF2 ~ HWC + task + stepNumberTime + stepNumberTime:task + (1|speakernumber)
- Gender and generation factors did not improve the models

F1 Fixed Effects	Estimate	Std. Error	t value	p <	F2 Fixed Effects	Estimate	Std. Error	t value	p <
HWC BOWL /ol/	0. 145	0.218	.667	.552	HWC BOWL /ol/	0.247	0.203	1.216	.310
HWC BULL /ʊl/	009	0.154	-0.640	.567	HWC BULL /ʊl/	0.033	0.016	2.004	.138
HWC FOOT /ʊt,d/	-0.709	0.172	-4.104	.026*	HWC FOOT /ਹ t,d/	0.811	0.018	43.917	.00002**
HWC GOAT /ot,d/	-0.152	0.173	-0.876	.445	HWC GOAT /ot,d/	0.058	0.018	3.157	.0509
Task LX2	-0.059	0.256	-0.231	.838	Task LX2	-0.080	0.275	-0.294	.796
Task WL	-0.351	0.213	-1.646	.241	Task WL	-0.158	0.214	-0.739	.947

Formant trajectories

- Smoothing-Spline ANOVA (Gu, 2014) used for visualization purposes
- Merger in F2 for BULL/BOWL/GOAT
- F1 values of BULL & BOWL not significantly different
- Note the centralizing effect of /l/ in the F1 plot



F2 contours of final vowel/vocoid by word class



45-

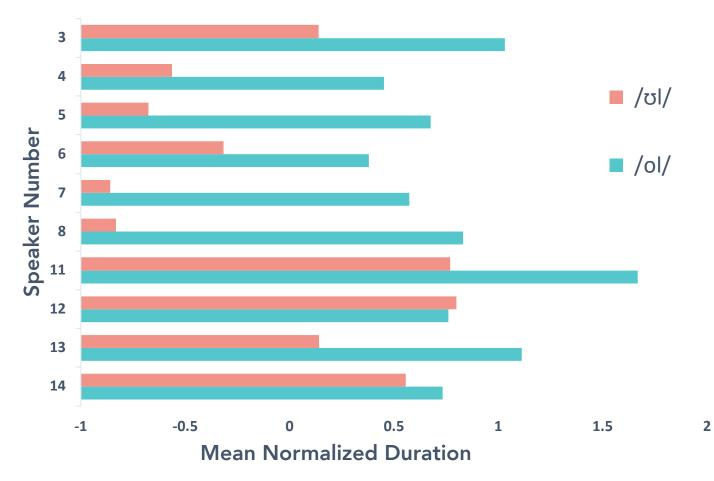
(dB) Intensity

sity (dB)

nte

Duration

Mean duration values, BULL & BOWL classes



- Within-speaker normalized
- Word list items only
- In general: /o/ longer than /ʊ/ in English
 - Here: syllabic /l/ in BOWL longer than syllabic /l/ in BULL.
 - Mean difference of unmerged speakers is 1.266 SD, or 47.25 ms (raw)

Conclusions

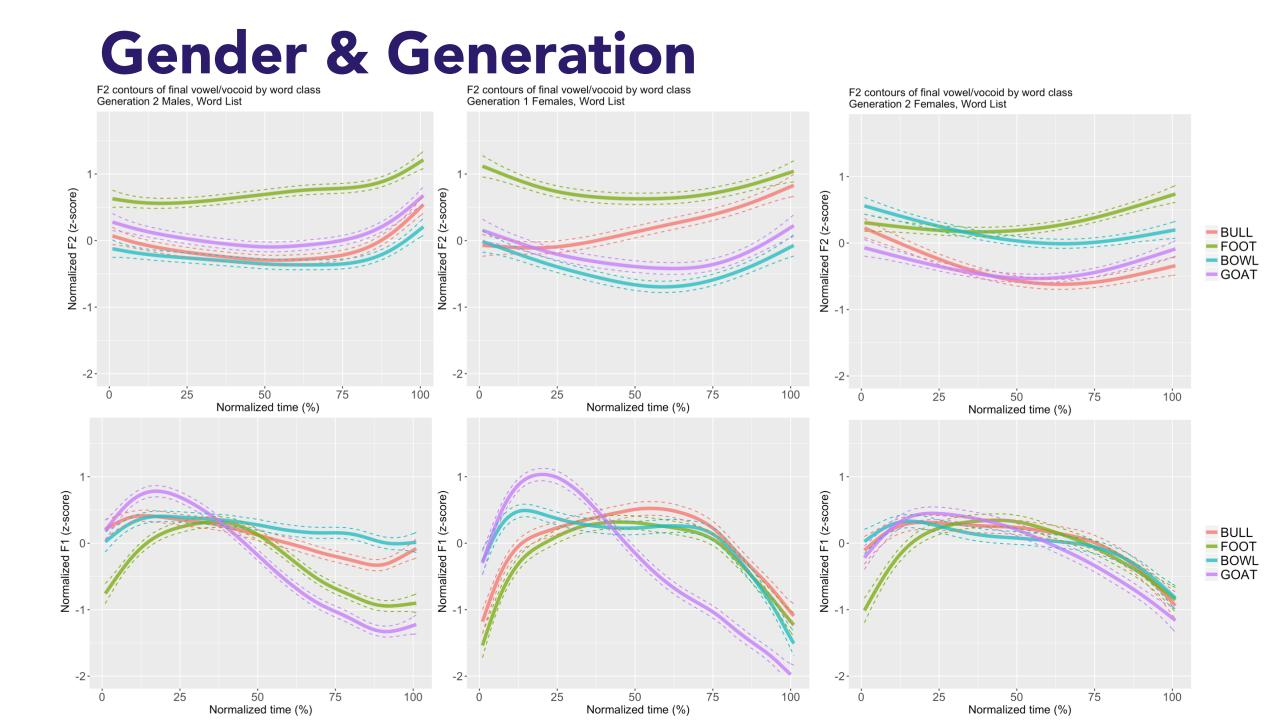
- Completed merger in F1 x F2 space
 - No significant effects of sociolinguistic factors
- Duration distinguishes BULL and BOWL class items
 - The contrast between /o/ and /ʊ/ appears to be maintained for most speakers by duration of syllabic /l/
- Difference in intensity between BULL and BOWL requires further study
- Future Directions
 - Investigation of $/\Lambda/$
 - Generalize to the greater region
- Include respondents born after 1975
- Articulatory study

References

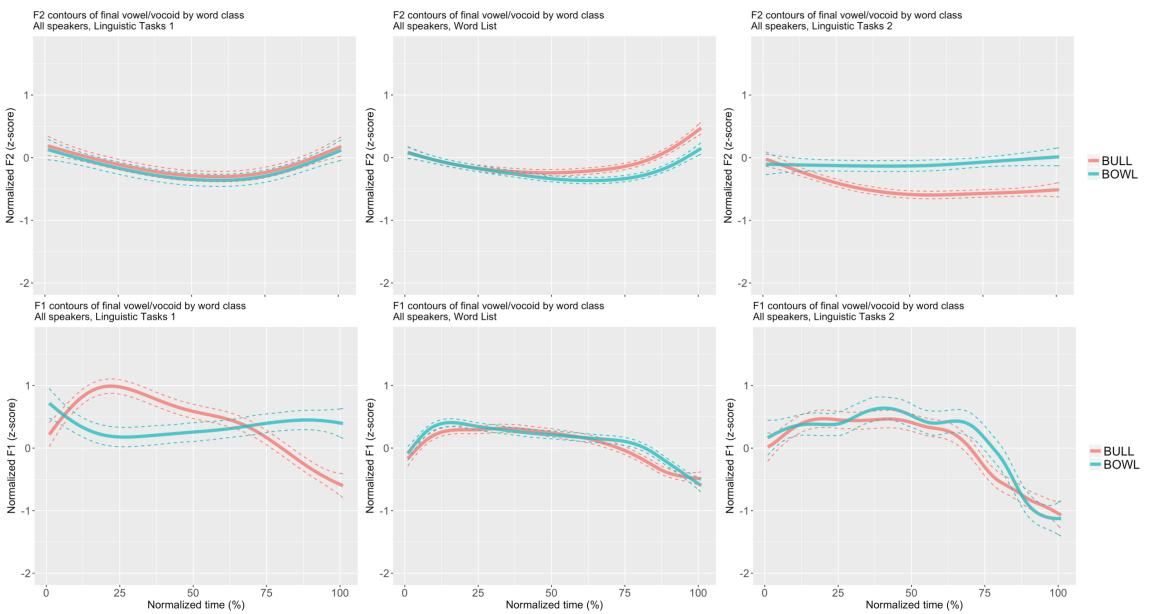
- Ash, S. (1988). "Contextless vowel identification." Paper presented to the 17th annual meeting of NWAVE (New Ways of Analyzing Variation in English). Montreal, October 29.
- Bates, D., Maechler, M, Bolker, B. & Walker, S. (2015). Fitting Linear Mixed-Effects Models Using Ime4. Journal of Statistical Software, 67(1), 1-48.
- Boersma, P., & Weenink, D. (2017). Praat: Doing phonetics by computer. Version 6.0.36. Retrieved from http://www.praat.org/
- Di Paolo, M., & Faber, A. (1990). Phonation differences and the phonetic content of the tense-lax contrast in Utah English. Language Variation and Change, 2(2), 155-204.
- Gu, C. (2014). Smoothing Spline ANOVA Models: R Package gss. Journal of Statistical Software, 58(5), 1-25. URL http://www.jstatsoft.org/v58/i05/.
- Kendall, T. and Thomas, E. R. (2010). Vowels: Vowel Manipulation, Normalization, and Plotting in R. R package, version 1.1. [Software Resource: http://ncslaap.lib.ncsu.edu/tools/norm/]
- Koops, C. (2010). / u / -Fronting is not Monolithic : Two Types of Fronted / u / in Houston Anglos. University of Pennsylvania Working Papers in Linguistics, 16(2), 111–122.
- McLarty, J., Kendall, T., & Farrington, C. (2016). "Investigating the Development of the Contemporary Oregonian English Vowel System." Publication of the American Dialect Society 101 (1): 135–157.
- R Core Team (2018). R: A language and environment for statistical computing. R Foundation for Statistical Computing, Vienna, Austria. URL https://www.R-project.org/.
- Risdal, M., & Kohn, M. (2014). Ethnolectal and generational differences in vowel trajectories: Evidence from African American English and the Southern Vowel System. University of Pennsylvania Working Papers in Linguistics, 20(2 Selected Papers from NWAV 42), Article 16. Retrieved from http://repository.upenn.edu/pwpl/vol20/iss2/16/
- Stanley, J. (2017). "The perception and production of two vowel mergers in Cowlitz County, Washington." Paper presented at the annual meeting of the American Dialect Society, Austin, TX, January 5-8.
- Squizzero, R. (2009). "Bulls and Bowls in China Shops: A Perceptual Experiment Investigating Pre-Lateral Vowels in Seattle English." Unpublished manuscript.
- Wassink, A. B. (2015). Sociolinguistic Patterns in Seattle English. Language Variation and Change, 27, 31–58.
- Wassink, A. B. (2016). The Vowels of Washington State. In Speech in the Western States Volume 1: The Coastal States (Vol. 101, pp. 77– 105).
- Wassink, A. B. & Koops, C. (2013). "Quantifying and Interpreting Vowel Formant Trajectory Information." Paper presented at NWAV 42, 17 Pittsburgh, PA, October 17.

Acknowledgements

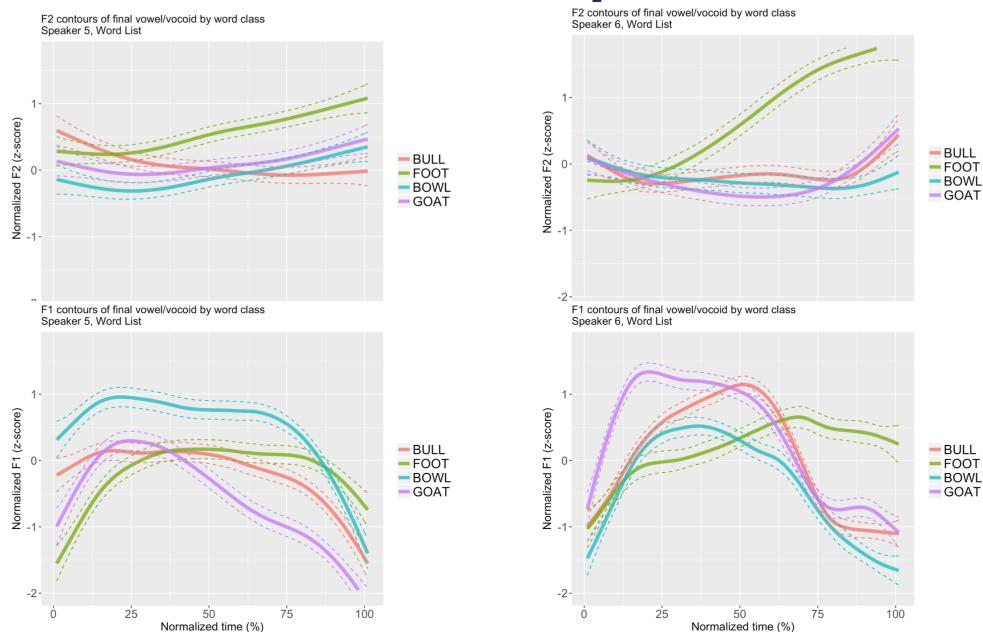
- Special thanks to Alicia Wassink for help with experiment design, measurement and analysis scripts, and everything else
- Thank you to Richard Wright, Anna Moroz, Nicole Chartier, and members of the UW Sociolinguistics Brown Bag for their feedback and support



Tasks: less formal \rightarrow more formal \rightarrow most formal*



African American Speakers



21

BULL

BULL